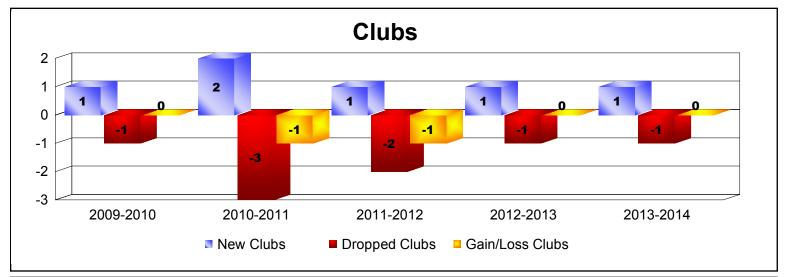
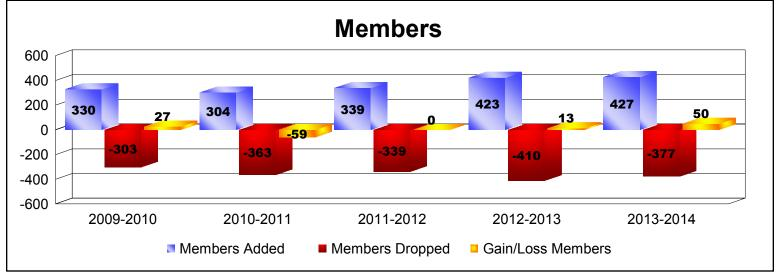
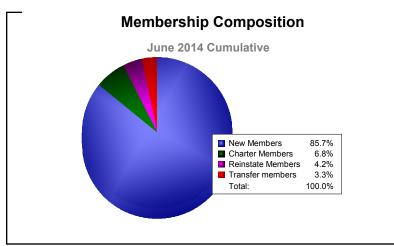
District 49 A

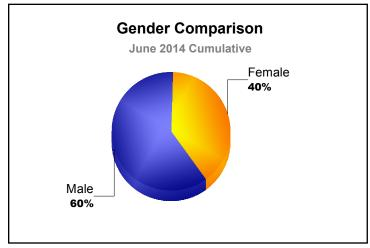
As of June 2014 Cumulative

Year	New Clubs	Dropped Clubs	Gain/ Loss Clubs	New Members	Charter Members	Reinstate Members	Transfer Members	Total Member Added	Total Members Dropped	Gain/ Loss Members
2009-2010	1	-1	0	278	21	28	3	330	-303	27
2010-2011	2	-3	-1	189	73	32	10	304	-363	-59
2011-2012	1	-2	-1	298	24	13	4	339	-339	0
2012-2013	1	-1	0	337	25	43	18	423	-410	13
2013-2014	1	-1	0	366	29	18	14	427	-377	50
Average	1	-2	0	294	34	27	10	365	-358	6









MBR0065 Page 1 of 1 9/2/2014 12:29:01PM